26 SE(OND GRADE

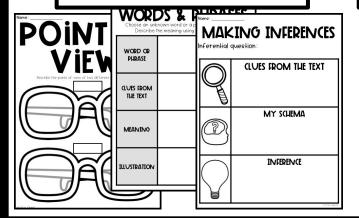
READING

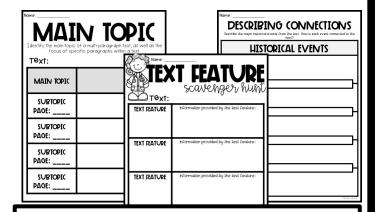
COMPREHENSION GRAPHIC ORGANIZERS

FREE DOWNLOAD

Create a guestion about the text before, during, and ofter reading. Answer your aquestions			SUM	MARIZE Dry in your own words.
TEXT:		CFR /TC	AL MESSAGE	
BELOBE	DURING	What is the mora	I, central message, or lesson of the story? ents from the text to support your answer.	
QUESTION	OUESTION	CENTRAL MESSAGE		
Ansijed	Answed	EVENT 1		
		EVENT 2		

FICTION





NONFICTION

		oft	his lex17 Include evidence in yo	our response.		
Name:			AUTHOR'S PU			
Choose an unk	OS & PHR nown word or a phrase fro he meaning using your own	10000000 X C. C. C. C.	5			POINT pecific points an author
WORD OR PHRASE		DESCR Did the author us a topic or perso EXPLA Did the author in	IBE se key details to describe n? IN clude steps to show how	S'AOHTUA TVIOQ	makes in a t	
CLUES FROM THE TEXT		What is the	or how to do something? author's purpose for ext evidence in your re	REASON 1		
MEANING				the		*
ILLUSTRATION		127473660		_A		STAND

FICTION

Name:	
11-111-0	

ASKING questions

Create a question about the text before, during, and after reading. Answer your questions using text evidence. If the text did not answer your question, circle the question with a red crayon.

EXT:

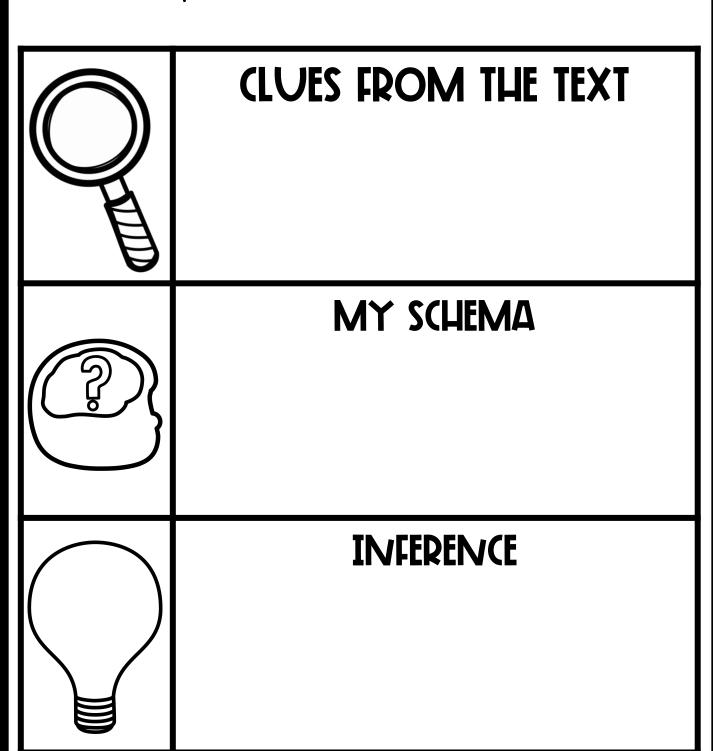
BELOBE	DURING	AFTER
QUESTION	QUESTION	QUESTION
Answer	Answer	Answer

Name:	
0.00.00.00.00.00.00.00.00.00.00.00.00.0	The state of the story. Answer the questions using complete sentences and evidence from the text.
WHO	Who?
WΗΔΤ	What?
WHERE	Where?
WHEN	When?
WHY	Why?
HOW	How?

Name: _____

MAKING INFERENCES

Inferential question:



RECOU	 NT	ТЦЕ	STORY
STORY TITLE			
CHARACTERS			
SETTING			
BEGINNING			
MIDDLE			
END			

Name:	
(ENTI	PAL MESSAGE
	al, central message, or lesson of the story? ents from the text to support your answer.
(ENTRAL MESSAGE	
EVENT 1	
EVENT 2	
EVENT 3	

Name:	
What major event or challenge did the m	RESPONSE nain character face in the story? How did aw and write about it using text evidence
CHALLENGE	СНДРДСТЕР'S RESPONSE
PICTURE	PI(TURE

WORDS

WORDS

Name:	-
Choose an unk	DS & PLRASES nown word or a phrase from the story. the meaning using your own words.
WORD OR PHRASE	
CLUES FROM THE TEXT	
MEANING	
ILLUSTRATION	

Name:	
Describe what	major events happened at the beginning, of the story using key details from the text.
BEGINNING	
MIDDLE	
END	

Name:	
1101110	

SUMMARIZE

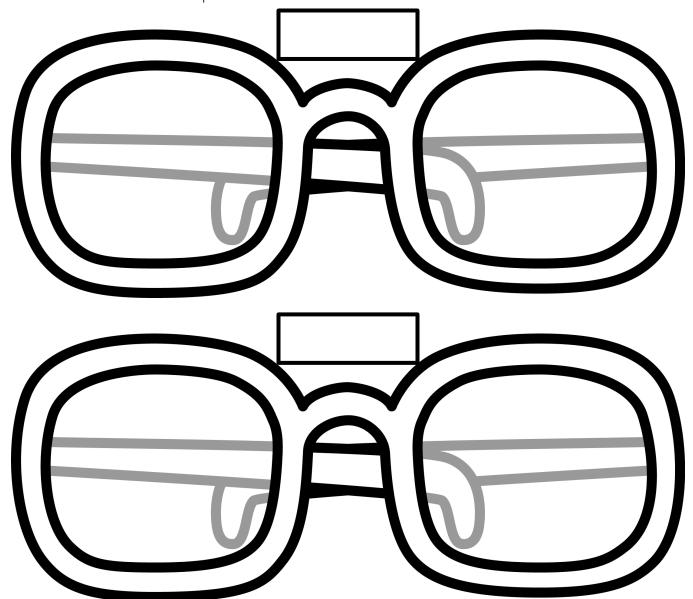
Retell the story in your own words.

S SOMEBODY	
WANTED	
BUT	
S 50	
THEN	

Name:

POINT OF VIEW

Describe the points of view of two different characters below.



Name:	
DESCRI Characters Describe the problem and solut	and setting
СНДРДСТЕРS	SETTING
PICTURE	PICTURE

WORDS

WORDS

Name:	

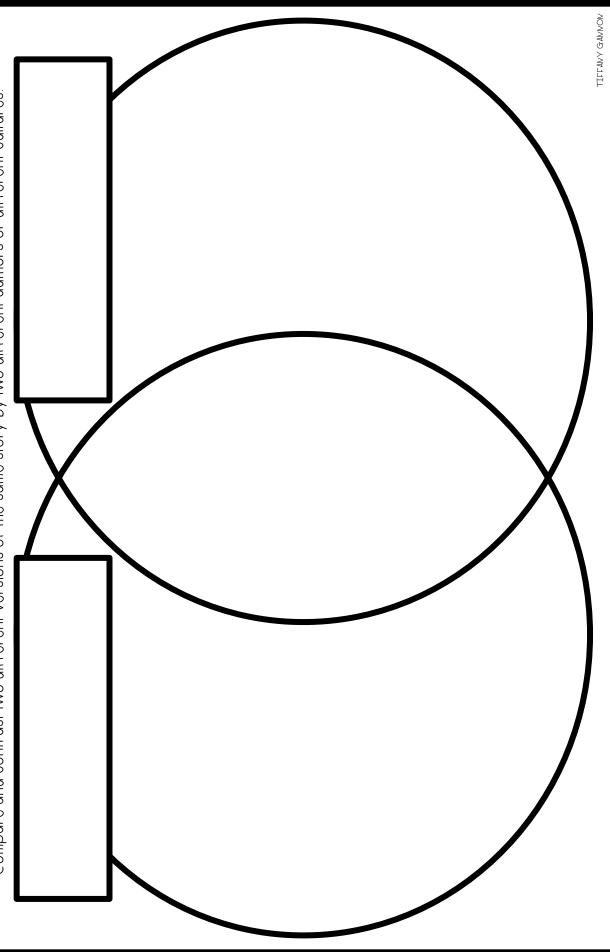
DESCRIBING PLOT

Describe the problem and solution from the text on the chart.

PROBLEM	SOLUTION	
PICTURE	PICTURE	
WORDS	WORDS	

COMPARE AND CONTRAST

Compare and contrast two different versions of the same story by two different authors or different cultures.



NONFICTION

Name:	
11-111-0	

ASKING questions

Create a question about the text before, during, and after reading. Answer your questions using text evidence. If the text did not answer your question, circle the question with a red crayon.

EXT:

BELOBE	DURING	AFTER
QUESTION	QUESTION	QUESTION
Answer	Answer	Answer

Name:	
U	The state of the text. Answer the questions using complete sentences and evidence from the text.
WHO	Who?
WΗΔΤ	What?
WHERE	Where?
WHEN	When?
WHY	Why?
HOW	How?

MAIN TOPIC

Identify the main topic of a multi-paragraph text, as well as the focus of specific paragraphs within a text.

Text:

MAIN TOPIC	
SUBTOPIC PAGE:	

	HISTOR	ICAL EV	'ENTS	
(ONNE(TIC	N			
(ONNE(TIC)N			
(ONNE(TIC)N			
(ONNE(TIC)N			

Name:		
name.		

DESCRIBING CONNECTIONS

Draw a picture of each scientific idea from the text. Describe the connection between each idea to the next, such as an animal's life cycle.

Name:	
MAINE.	

CONNECTIONS

STEPS IN A PROCESS

Describe the connections between the steps in a process from the text. Draw an illustration of the process above.

- 1.
- **3.**
- 4.....

Name:	-
Choose an unk	DS & PLRASES nown word or a phrase from the story. the meaning using your own words.
WORD OR PHRASE	
CLUES FROM THE TEXT	
MEANING	
ILLUSTRATION	



TEXT FEATURE	Information provided by the text feature:
TEXT FEATURE	Information provided by the text feature:
TEXT FEATURE	Information provided by the text feature:
TEXT FEATURE	Information provided by the text feature:

Name:	
Use text evidence to answer the checklist below.	What is the author's purpose
of this text? Include evidence in y	your response.

AUTHOR'S PURPOSE		
ANSWER Is the author answering a question?	YES	NO
DESCRIBE Did the author use key details to describe a topic or person?	YES	NO
EXPLAIN Did the author include steps to show how something works or how to do something?	YES	NO

What is the author's purpose for this text? Include text evidence in your response.

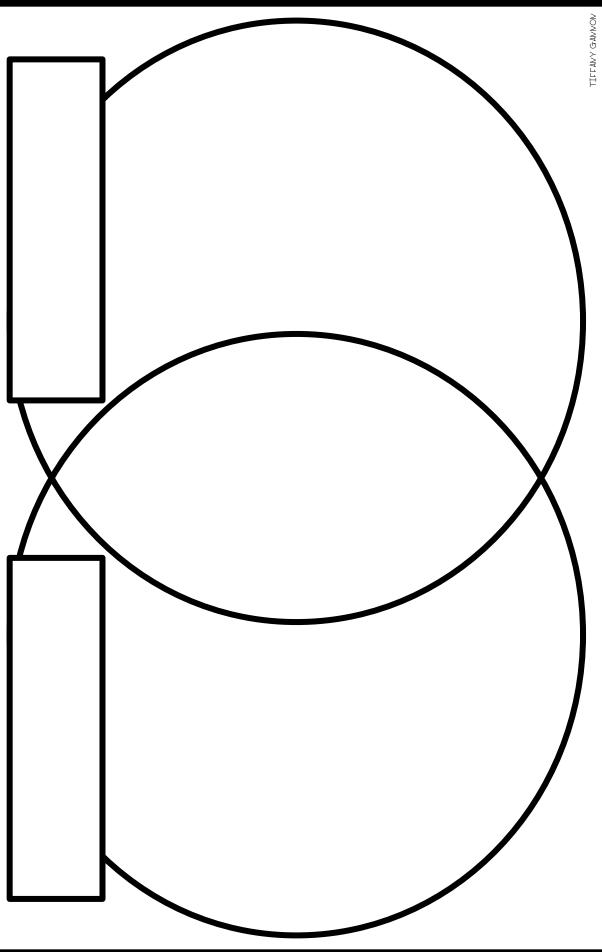
ILLUSTRATIONS & WORDS
ILLUSTRATION
Choose an illustration from the text and draw it above. How does this illustration clarify the text. Use evidence from the text to explain.

lame:	
Choose a content or vocabulary	word from the text. How do the clarify what it means?
WORD:	WORD:
IIIUSTRATION	IILUSTRATION
WORDS	WORDS

Name:	
AUTL	100'S POINT
Describe how re	asons support specific points an author makes in a text.
AUTHOR'S POINT	
REASON 1	
REASON 2	
REASON 3	

COMPARE AND CONTRAST

Compare and contrast the most important points from two different texts on the same topic.



THANK YOU

Thank you so much for downloading my READING COMPREHENSION GRAPHIC ORGANIZERS! Please let me know if you have any questions or comments concerning this packet by contacting me by e-mail at thelemonadestandteachers@gmail.com. You may also visit our blog for more

teacher ideas and resources:

www.thelemonadestandteacher.com






YOU MAY ALSO LIKE...


















TERMS OF USE

This product is intended for the customer and their classroom ONLY. You may download additional licenses from the My Purchases tab on Teachers Pay Teachers. You may e-mail this resource to your parents at this time or upload to a password protected site.

CONNECT

blog www.thelemonadestandteacher.com
instagram https://www.instagram.com/
thelemonadestandteacher/
facebook https://www.facebook.com/
thelemonadestandteacher/
pinterest https://www.pinterest.com/
tiffanybgannon





CREDITS











